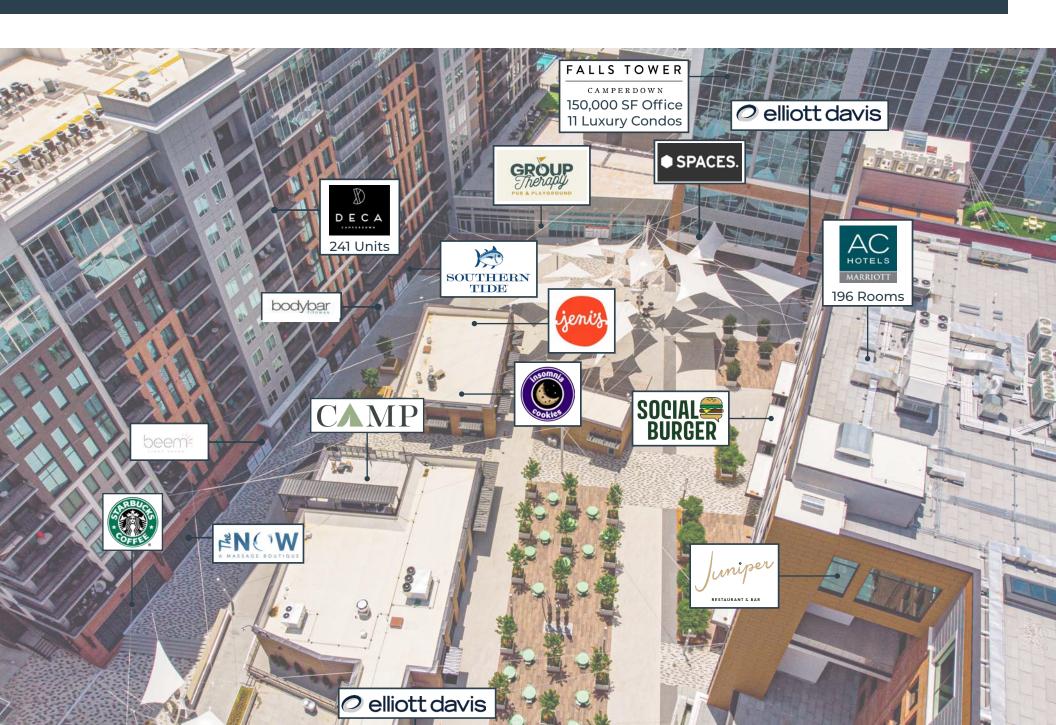




## CAMPERDOWN DEVELOPMENT



# FALLS TOWER SITE PLAN (MAIN STREET)



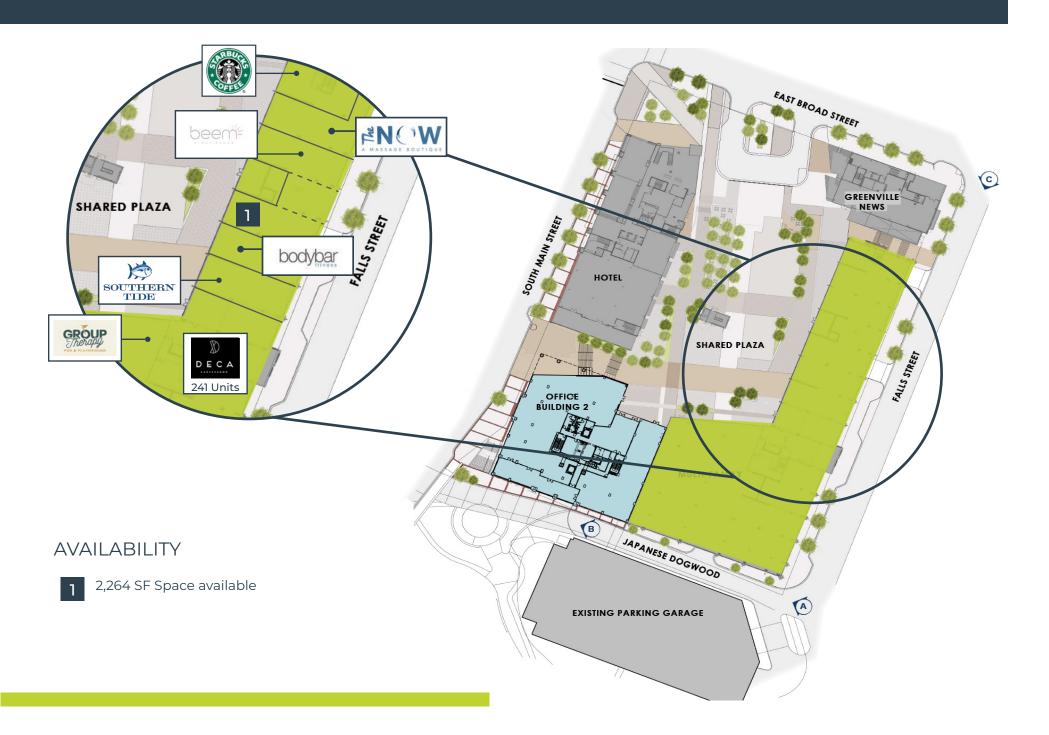
# FALLS TOWER SITE PLAN (PLAZA LEVEL)



#### GREENVILLE NEWS BUILDING SITE PLAN



#### **DECA SITE PLAN**



# CAMPERDOWN PHOTOS









## DEMOGRAPHICS



32,419







**KEY FACTS** 

\$55,901 5,864

Total Population (Esri)

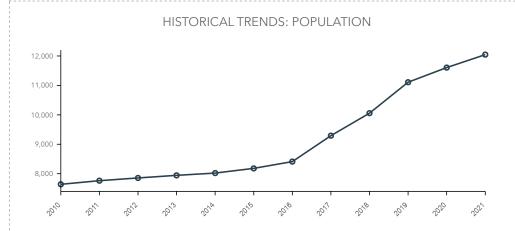
Total Daytime Population (Esri)

**POPULATION** 

Total Employees (Esri)

Median Age

Median Disposable Income









Millennial: Born 1981 to 1998

#### POPULATION BY GENERATION

Households



23.3% Baby Boomer: Born 1946 to 1964



15.1%

Generation Z: Born 1999 to 2016



5.7% Greatest Gen: Born 1945/Earlier



4.1%

Generation Alpha: Born 2017 or Later

#### ANNUAL LIFESTYLE SPENDING



\$550,494,712

Annual Budget



\$66,132,767

Total Food Expenditures



\$27,245,889

Eating Away from Home



\$38,886,878

Eating at Home



Total Alcoholic Beverages



\$1,882,284

Alcoholic Beverages Away from Home



2,548,503

Alcoholic Beverages at Home



\$15,344,403

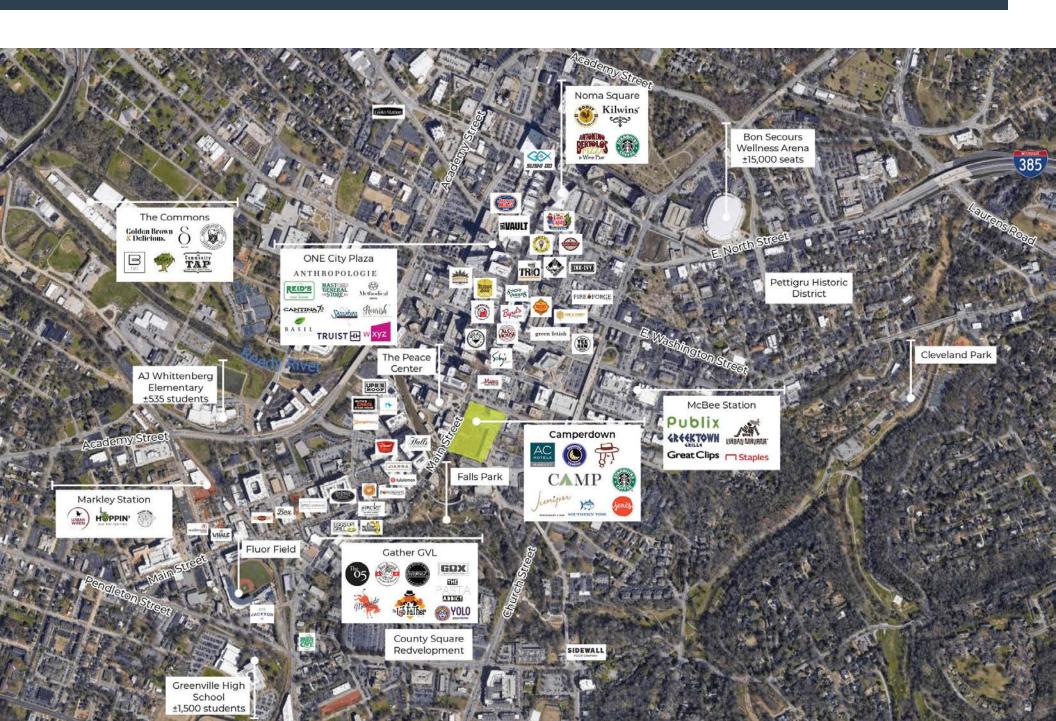
Apparel & Services



\$21,999,395

Entertainment & Recreation

# DOWNTOWN GREENVILLE, SC





# #YEAHTHAT GREENVILLE

NAMED ONE OF THE TOP EIGHT PLACES TO GO IN THE SOUTHEAST Fondor's 2022 Go List

RANKED 6TH ON THE LIST OF "AMERICA'S BEST SMALL CITIES" Conde Nast Traveler 2022

RANKED NO. 1 FOR THE SOUTH'S BEST CITIES ON THE RISE 2022 Southern Living 2022

BEST BEER CITIES IN THE US

Thrillist 2020

THE SOUTH'S MOST "TASTEFUL"
SMALL TOWNS
Forbes 2020

RANKED NO. 20 OF 50 BEST PLACES TO TRAVEL IN THE WORLD Travel & Leisure 2022



